

Approach to Chorea

World Congress of Neurology 2019- Dubai

Mona T. Obaid

MBBS, MRCP, SIMB, FRCPC

National Neuroscience Institute, King Fahad Medical City, Riyadh

mtobaid@kfmc.med.sa



Disclosures: None



Outline


- Chorea definition
- Pathophysiology
- Classification
- Approach to management
- Patient's Videos

In 1894

William Osler wrote:

"In the whole range of medical terminology, there is no such "olla podrida*" as chorea which for centuries served as a nosological pot into which authors have cast indiscriminately"

**olla podrida: mixed stew*





What is Chorea ?

Definition

- The term chorea is derived from the Greek term for dance "choros"
- Chorea consists of involuntary, continual, abrupt, rapid, brief, unsustained, irregular movements that flow randomly from one body part to another*

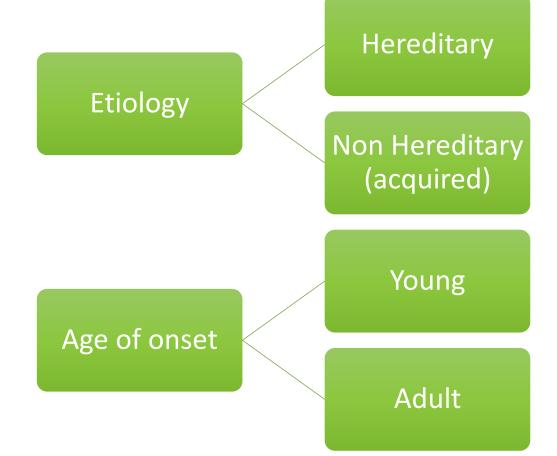


Parakinesia; Patients frequently camouflage some of the movements by incorporating them into semi purposeful activities

- Motor impersistence; The inability to maintain voluntary contraction
 - milkmaid grip
 - tongue protrusion
- **Pseudochoreoathetosis;** a movement disorder that is phenomenologically similar to chorea due to loss of proprioception
- Athetosis; is a slow, continuous, involuntary writhing movement that prevents maintenance of a stable posture
 - In contrast to chorea, in athetosis the same regions of the body are repeatedly involved (2)



Classification of Chorea



Classification of chorea "Etiology"

- <u>Hereditary</u>
 - AD
 - Huntington's disease
 - HDL 1, 2,
 - SCA 17
 - DRPLA
 - Neuroferritinopathy
 - AR
 - NBIA, Niemann pick type C
 - Ataxia (FA, AT, AOA)
 - X-linked
 - Neuroacanthocytosis, Lesch-Nyhan, x-linked parkinsonism dystonia
 - Mitochondrial
 - Leighs syndrome

- <u>Non Hereditary</u>
 - Drug induced
 - Vascular
 - Infectious
 - Immunological
 - Endocrine metabolic
 - Miscellaneous



When the family history is negative

A parent carrying a causative mutation may have died before the disease manifested

Partial pentrance can be seen

Phynotypic variation may result in a disease not recognized be the family members

Psychiatric features may resulted in long term care that the neurological disease was not recognized

Non paternity

De novo mutation



Classification of chorea "Age of onset"

- <u>Adult onset</u>
 - Genetic
 - Huntington's dis
 - Huntington's phenocopies
 - Benign hereditary chorea
 - Others
 - Acquired:
 - Stroke
 - Drugs
 - Metabolic
 - Infectious
 - Autoimmune

- Young onset
 - Genetic:
 - Benign hereditary chorea
 - Acquired :
 - Sydenham's
 - Basal ganglia stroke\post op ischemic changes
 - psychogenic



Immunological chorea's

- Sydenham's chorea
 - Chorea gravidarum
 - Contraceptive induced chorea
- Systemic lupus erythematosus
- Antiphospholipid Syndrome
- Para neoplastic
- others

Sydenham's Chorea

- The most common cause of acute chorea in children
- Major feature of acute rheumatic fever
- Complication of group A Beta hemolytic strep. Infection

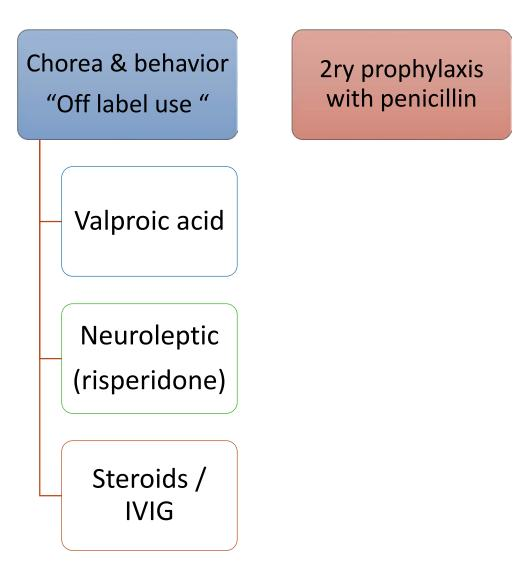


Sydenham's Chorea

- Clinically
 - Age of onset : 8 years
 - Female >male
 - 4-8 weeks after infection
 - Hemichorea/ Generalized
 - OCD, ADHD
 - 60-80% have carditis
- How to diagnose ?
 - Evidence of recent Strep infection
 - Cardiac involvement
 - Rule out alternative causes (SLE, APAS)



Management of Sydenham's chorea







- SC is the most common cause chorea in children
- 25% remain with persistent chorea
- Treatment requires
 - Antichoreic drugs
 - Strep prophylaxis



Huntington's disease

- HD is a rare disorder
- Age of onset 30 50 years
 - Juvenile < 20 years
 - Lateonset > 70 years
- 5:100,000
- CAG expansion in Ch4q
- Anticipation
- Clinically :
 - Cognitive & Behavioral disorders
 - Movement disorder



CAG repeat	Probability of disease development
<u>≥</u> 40	Definite
36 – 39	High risk
27 – 35	Low– no risk
< 26	normal repeat length



Management of Huntington's disease

- No disease modifying therapy
- Gene silencing therapy
- Chorea
 - Tetrabenazine
 - Neuroleptics
- Behavioral problems
 - Neuroleptics and antidepressants

Therapeutic guidelines in HD AAN -2012

DOPAMINE-MODIFYING DRUGS

Moderate evidence	If HD chorea requires treatment, clinicians should prescribe tetrabenazine (TBZ) (up to 100 mg/day) (Level B). Clinicians should discuss possible adverse effects (AEs) with patients with HD and monitor for their occurrence.
	TBZ likely has very important antichoreic benefits. Clinicians should discuss possible AEs with patients with HD and monitor for their occurrence, particularly parkinsonism and depression/suicidality with TBZ.
Insufficient evidence	Data are insufficient to make recommendations regarding use of clozapine or other neuroleptics for HD chorea treatment (Level U).
GLUTAMATERGI	C-MODIFYING DRUGS
Moderate evidence	If HD chorea requires treatment, clinicians should prescribe amantadine (300–400 mg/day) or riluzole (200 mg/day) (Level B). Clinicians should discuss possible AEs with patients with HD and monitor for their occurrence, particularly elevated liver enzymes with riluzole.
Moderate evidence	(Level B). Clinicians should discuss possible AEs with patients with HD and monitor for their occurrence, particularly
Moderate evidence Insufficient evidence	(Level B). Clinicians should discuss possible AEs with patients with HD and monitor for their occurrence, particularly elevated liver enzymes with riluzole.

<u>Tetrabenazine:</u> It should be started at a low dose and increased slowly Maximal dose is usually 75 mg /day CYP2D6 genotyping is recommended if the dose more than 50mg/day to identify slow metabolizers

<u>Amantadine:</u> Experts do not usually use it The evidence is sparse

<u>Riluzole:</u> Data available do not support it

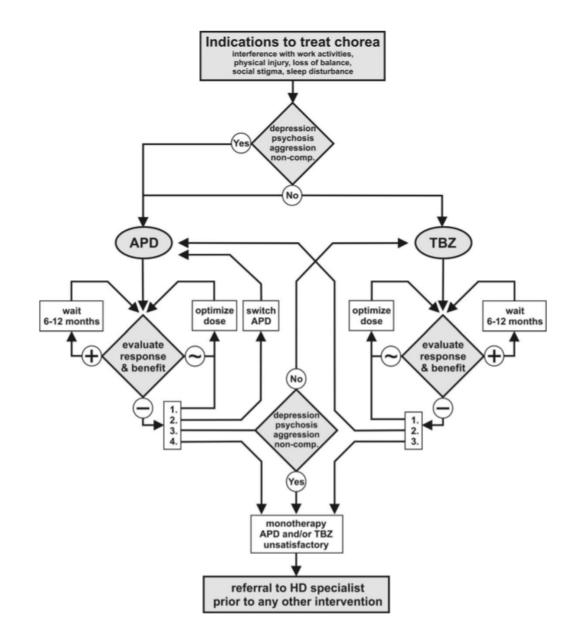
VIEWPOINT

Pharmacological Treatment of Chorea in Huntington's Disease– Good Clinical Practice versus Evidence-based Guideline

Ralf Reilmann, MD, PhD*

Huntington Group, Department of Neurology, University Clinic Muenster, Westfaelische Wilhelms University of Muenster, Muenster, Germany

R.Reilmann, MovDisorders, Vol 29, No 8, 2013





<u>Dec 2017</u>: Promising Huntington's Therapy "IONIS-HTTRx"

The randomized, double-blind, placebo-controlled trial (NCT02519036) tested the safety and tolerability of several increasing doses of IONIS-HTTRx in Huntington's disease patients

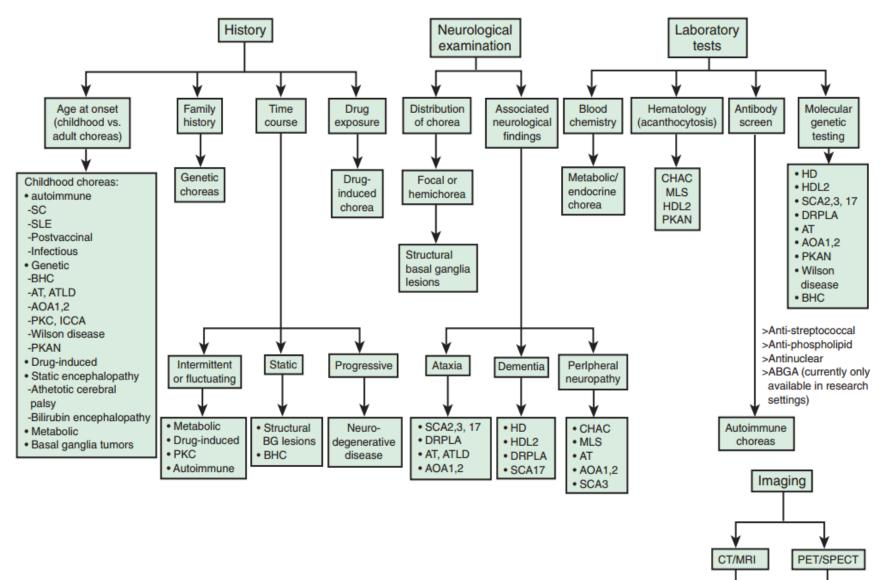
The drug was found to have an acceptable safety and tolerability profile. It also reduced the amounts of the mutant huntingtin protein (mHTT) that causes Huntington's disease in the patients tested

Initiating an open-label extension of the study for participants who completed the Phase 1/2a trial

Drug induced Chorea

- Dopaminergic drugs
- Neuroleptics (tardive dyskinesia, withdrawal emergent syndrome)
- Stimulants
 - amphetamines, cocaine, oral contraceptives
- Toxins Alcohol intoxication and withdrawal, carbon monoxide, manganese, mercury, thallium

DIAGNOSTIC EVALUATION OF CHOREA





Thank you